LL1x110-E-CC-200-350

1x110 W Constant Current LED driver



freedom in lighting

• Open & short circuit protection

- Adjustable constant current output: 200 (default) to 350 mA
- Maximum 110 W load
- Protected up to 4 kV power network fast transients
- High efficiency 0.95
- Suitable for Class I luminaires



110 W 220-240 VAC 0/50-60 Hz



Mains Characteristics

Voltage range 198-264 VAC, DC range 176-280 VDC,

Starting voltage > 190 VDC

 $\begin{array}{ll} \text{Max mains current at full load } 0.40\text{-}0.60 \text{ A} \\ \text{Frequency} & 0 \text{/}50\text{-}60 \text{ Hz} \\ \text{U-OUT}_{\text{max}} \text{ (abnormal)} & 400 \text{ V} \end{array}$

Load Output

Output current (I-OUT) 200 mA (default) - 350 mA

Max output power 110 V Efficiency, at full load, typical 0.95

I-OUT	200 mA	350 mA		
P-out (max)	70 W	110 W		
U-0UT	120 - 350 V	120 - 314 V		
λ	0.96	0.98		
η @ max	0.94	0.95		

Operating Conditions and Characteristics

Max.temperature at tc point 75 °C
Ambient temperature range -20...+50 °C
Storage temperature range -40...+80 °C
Maximum relative humidity No condensation
Lifetime 50 000h, at TC max

(90 % survival rate)

Connections and Mechanical Data

Wire size 0.5 - 1.5 mm²

Wire type Solid core and fine-stranded Wiring insulation According to EN 60598

Maximum driver to LED wire length 5 m
Weight 173 g
IP rating IP20

Conformity

General and safety requirements EN 61347-1
Particular safety requirements for DC or AC supplied

electronic controlgear for LED modules

Thermal protection class

Mains current harmonics

Limits for Voltage Fluctuations and Flicker

Radio Frequency Interference

Immunity standard

Performance requirements

EN 61347-2-13

EN 61347, C5e

EN 61000-3-2

EN 61000-3-3

EN 61000-3-3

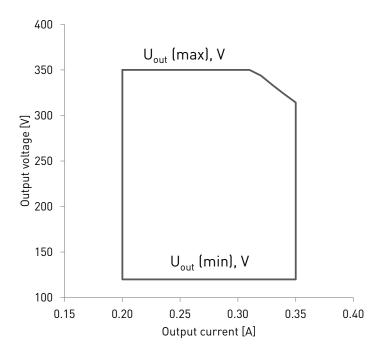
EN 61547

EN 61547

Compliant with relevant EU directives ENEC & CE marked

Operating window

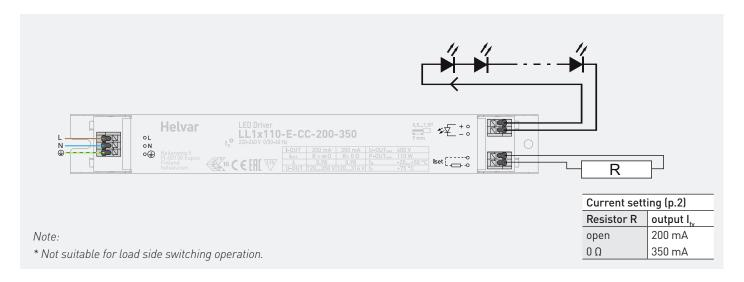




Current setting resistor values (Nominal lout (±5 % tol.)

R (Ω)	0	470	1k	1k5	2k2	3k3	3k9	5k6	6k8	10k	12k	18k	27k	47k	100k	∞
I _{out} (mA)	350	340	330	320	310	300	290	280	270	260	250	240	230	220	210	200

Connections




Quantity of drivers per miniature circuit breaker 16 A Type C

Based on I _{Cont}	Based on I _{peak}	Typ.inrush current	1/2 value time	Calculated energy	
(pcs.)	(pcs.)	I _{peak} (A)	Δt (μs)	I _{peak} ² ∆t (A ² s)	
22	24	41	236	0.301	

Dimensions



freedom in lighting



Installation & operation

LL1x110-E-CC-200-350 LED driver is suited for in-built luminaire usage. In order to have safe and reliable LED driver operation, the LED luminaires will need to comply with the relevant standards and regulations (e.g. IEC/EN 60598-1). The LED luminaire shall be designed to adequately protect the LED driver from dust, moisture and pollution. The luminaire manufacturer is responsible for the correct choice and installation of the LED drivers according to the application and product datasheets. Operating conditions of the LED drivers may never exceed the specifications as per the product datasheets.

Installation & operational considerations

Maximum tc temperature

• Reliable operation and lifetime is only guaranteed if the maximum to point temperature is not exceeded under the conditions of use.

Installation site

• The general preferred installation position of LED drivers is to have the top cover facing upwards.

Current setting resistor

The Helvar LL1x110-E-CC-200-350 LED driver feature an adjustable constant current output.

- An external resistor can be inserted in to the current setting terminal, allowing the user to adjust the LED driver output
- When no external resistor is connected, then the LED driver will operate at their default lowest current level (200 mA).
- A standard through-hole resistor can be used for the current setting. To achieve the most accurate output current it is recommended to select a quality low tolerance resistor.

For the resistor / current value selection, please refer to the table on page 2.

Miniature Circuit Breakers (MCB)

 Type-C MCB's with trip characteristics in according to EN 60898 are recommended.

LED driver earthing

 For Helvar LED drivers to have a reliable operation and EMC performance, the luminaires are expected to have an earth connection

Company Address:

Helvar Oy Ab

Keilaranta 5
FI-02150, Espoo